

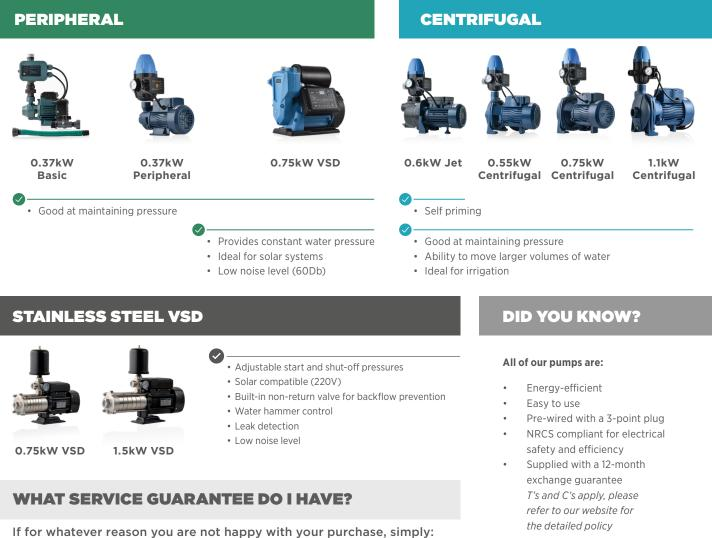
# **Choosing the best booster pump**

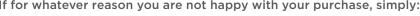
for your unique application

## When choosing a pump, consider the following:

- 1 The type of pump best suited for your application and setup
- 2 What the pump will be used for

### The pumps in our range to choose from include:









By A JoJo Representative



Within 14 Days



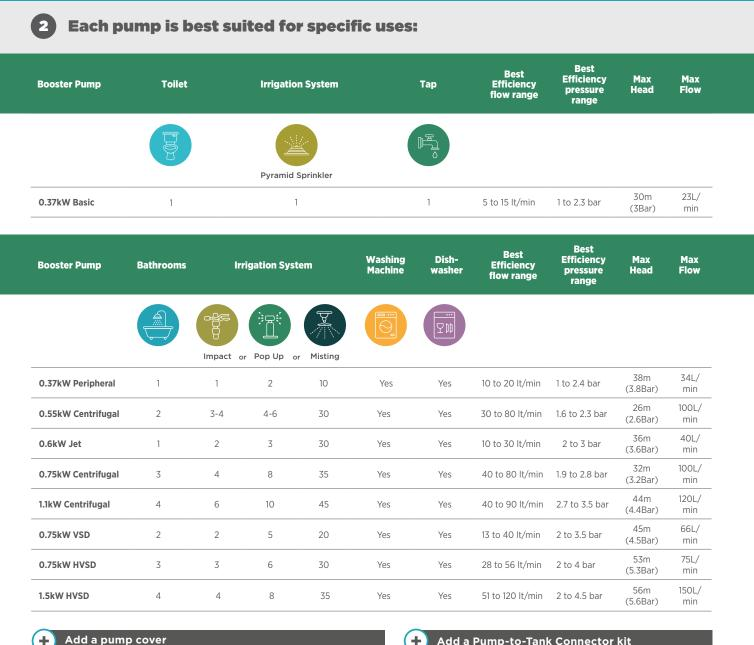
#### Important:

All our booster pumps are suited for clean water use such as drinking water or non-potable water piping systems.



# **Choosing the best booster pump**

for your unique application



## Add a pump cover







#### Add a Pump-to-Tank Connector kit ÷



Add a Pump-to-tank Connector Kit for seamless connection from your JoJo Booster Pump to your JoJo Water Tank.

Note: this kit is only suitable for use with our 0.37kW and 0.75kW Booster Pumps